

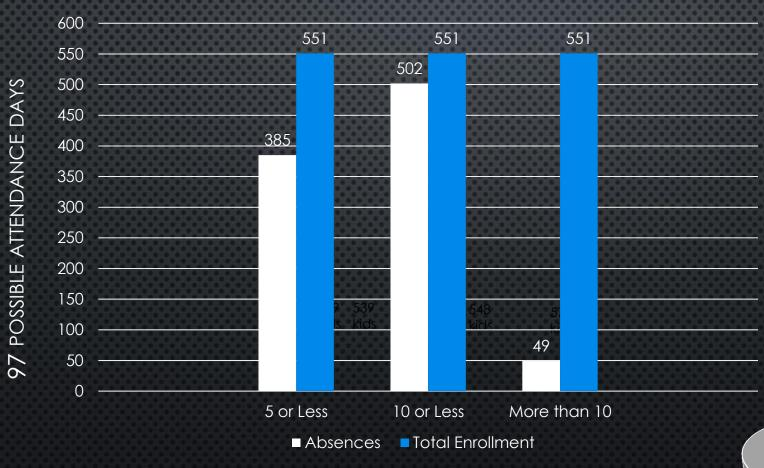
A QUARTERLY REPORT DESIGNED TO KEEP THE BOARD INFORMED

LAKEWOOD MIDDLE SCHOOL



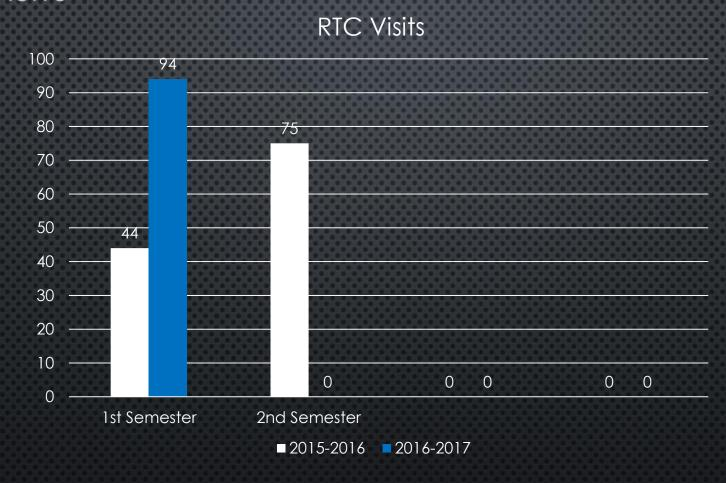
ATTENDANCE

LAKEWOOD MIDDLE SCHOOL ABSENCE DATA



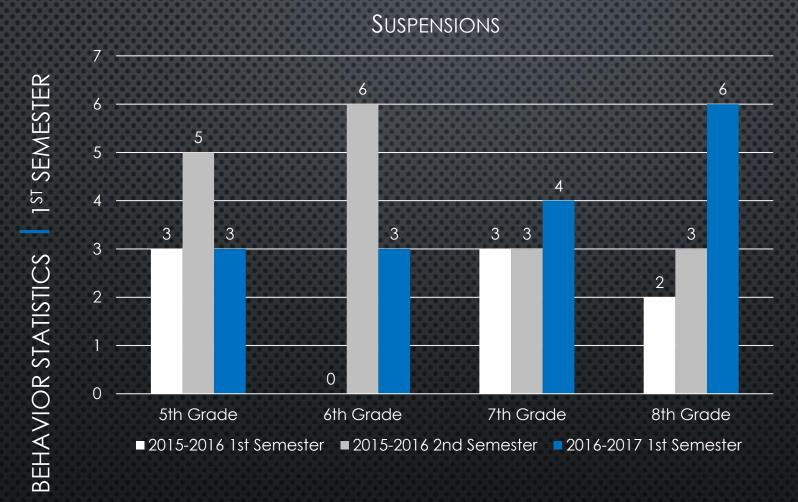
BEHAVIOR STATISTICS RTC VISITS





1 ST SEMESTER	Girls	Boys
5 th Grade	6	20
6 th Grade	5	22
7 th Grade	3	24
8 th Grade	1	13

SUSPENSIONS 2016.2017



	1 VISITS	2 Visits	3 VISITS	4 VISITS	5 Visits	Parent Meetings	8 Visits	10 Visits	More than 10
5 TH GRADE	76	25	10	14	25	Χ	0	0	0
6TH GRADE	114	69	41	18	21	Χ	4	4	4
7 TH GRADE	135	60	28	14	16	Χ	3	3	3
8 TH GRADE	124	41	27	17	17	Χ	1	1	1

	1 VISITS	2 Visits	3 VISITS	4 Visits	5 Visits	Parent Meetings	8 Visits	10 Visits	More than 10
5 TH GRADE	70	25	9	4	10	Χ	0	0	0
6TH GRADE	52	21	12	11	12	Χ	3	3	3
7 TH GRADE	80	33	14	7	10	Χ	1	1	1
8 TH GRADE	88	26	7	13	7	Χ	0	0	0

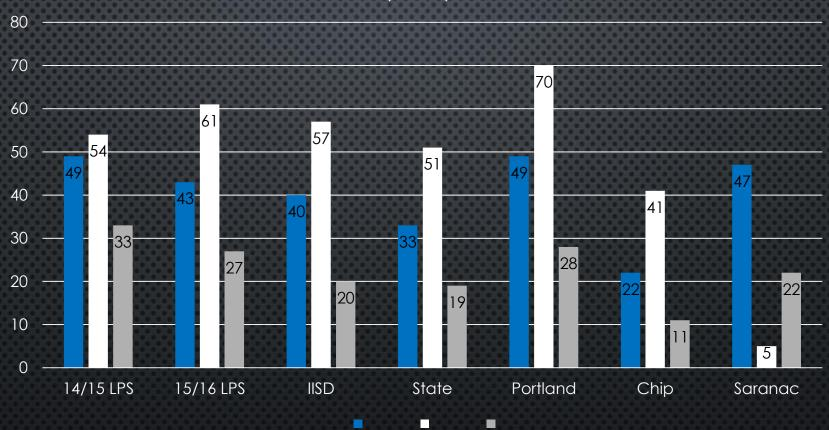
	Honor Roll	Studious	Citizenship
5 TH GRADE	113 [86%]	75 [57%]	119 [91%]
6th Grade	120 [83%]	48 [33%]	115 [79%]
7 th Grade	102 [71%]	50 [34%]	125 [87%]
8 th Grade	108 [71%]	69 [45%]	138 [90%]

	Honor Roll	Studious	Citizenship
5 TH GRADE	93 [70%]	55 [41%]	109 [82%]
6th Grade	93 [71%]	56 [42%]	109 [82%]
7 TH GRADE	94 [64%]	60 [41%]	121 [83%]
8 TH GRADE	87 [64%]	70 [51%]	122 [88%]

ACT EXPLORE DATA

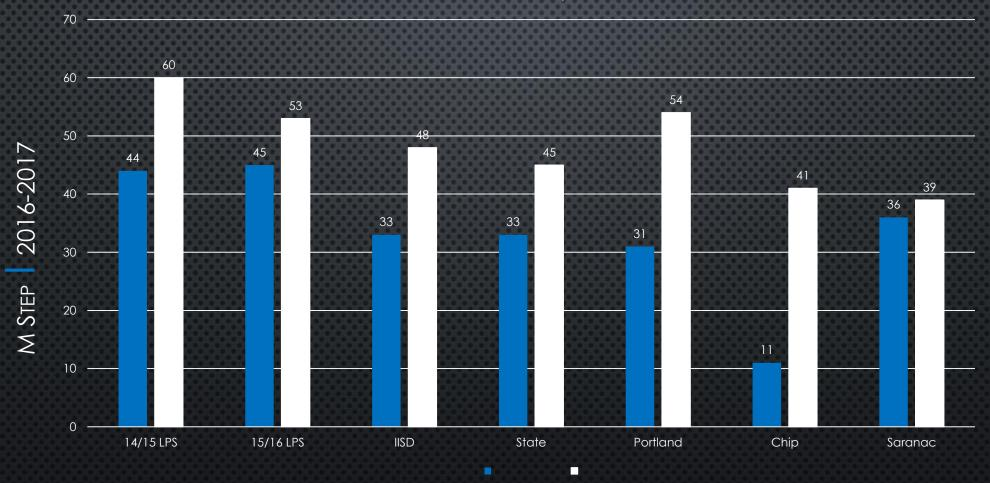
	Reading	English	MATH	SCIENCE
6 th Grade	14	10	9	14
7 th Grade	15 [Fall]	12 [Fall]	11	15
	14 [6 th Spring]	13 [6 th Spring]	15 [6 th Spring]	17 [6 th Spring]
8 th Grade	17	14	12	16
	16 [7 th Spring]	15 [7 th Spring]	15 [7 th Spring]	17 [7 th Spring]

GRADE 5 MATH, ELA, SOCIAL STUDIES

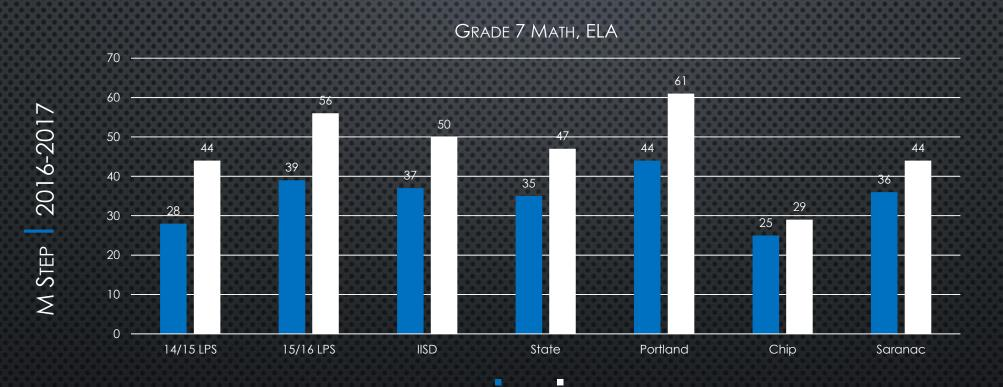


M STEP DATA





M STEP DATA



M STEP DATA

M STEP 2016-2017



